CELEBRITY SUMMIT® DECK PLANS

SHIP SPECIFICATIONS:

1-61

00000

Occupancy: 2,158 Tonnage: 90,940 Length: 965 feet

Beam: 105.6 feet Draught: 26 feet Cruising Speed: 24 knots

Electric Current: 110/220 AC Ship's Registry: Malta Entered Service: 2001 Refurbished: 2016

00

SMOKING POLICY

For all Celebrity ships, smoking is not permitted in any dining venue, casino, theater, hallway, elevator, or corridor, nor inside any stateroom or on any stateroom veranda, resulting in a cleaner, fresher, and healthier environment. Cigarette, cigar, and pipe smoking (this includes all smoking-like products, such as electronic cigarettes) is only permitted in designated outdoor areas.

0 0 0 (

0 0 0 0 0

000

SARD

Celebrity SUMMIT

1010

101.01

Staterooms 9004, 9005, 9040, 9042, 9045, and 9047 have partially obstructed views. Staterooms 9094 and 9100 have smaller verandas that are semi-private. Staterooms 9117, 9121, and 9123 have roll-in showers, no bathtubs.

Deck plans are not drawn to scale. Deck numbers reflect upper guest levels. For an interactive deck plan experience and the most up-to-date deck plans, visit celebritycruises.com.

Deck 9 2B Deck 10 Deck 11 A1 9 MK MK FITNESS CENTER Deck 12 Selles . HHHH AEROBICS 200 (B 9009 J HHHH ≥ □ ŝ 3 , . . . FUN FACT 9023 S REVELATION SALON 9027 ***** 9029 ***** ⊴∕∽ Se LO Ś) | | | | HAIR CANYON RANCH SPACLUB® 9031 9033 i 9035 i ELEVATORS VIDEO ELEVATORS FORWARD LADIES GENTS 9037 **1** 9039 **1** ELEVATORS FORWARD Teenel GENTS ARCADE FORWAR 9043 9045 9047 9038 9040 ADIES 🕸 X CLU 9042 ž 9049 9051 0 SOLARIUM 100 000 9053 <u>- 700</u>-2 9050 9052 9057 9061 🗧 SPA CAFÉ 🦟 Пű 9065 INGGING TRACK 9067 9069 9056 9058 \square MAST BAR 9071 9060 9073 9075 9077 Ô 9079 9081 9068 9070 9083 9085 9089 9093 POOL 9095 9097 9099 9101 9105 9086 9088 9090 9111 = ×### ### s 092 094 ė⁹¹¹⁷ ĤĤ RRRI / 💥 ELEVATORS 9096 = 1 H H H H ELEVATORS JOGGING TRACK -POOL GRILL 9098 = ELEVATORS 88 RRR \square жж ж ė⁹¹²¹ MIDSHIP 9100 œ 19123 her GENTS 9125 9127 9106 *** 9129 9131 9133 *** 9112 C ڹٞۿ * ã 9137 9141 **•** 9145 **•** M 8 8 8 8 8 8 9149 = 9153 = 9157 = {----E OCEANVIE CAFÉ & GR**I**LL . R ß 8 Ø BASKETBALL Ø ŝ 9161 9128 9165 1 9167 1 ELEVATORS 1101 1103 1105 1107 1109 1111 1113 1115 1117 1119 1100 ELEVATORS 9169 9171 AFT 9134**≜** 9136**≜** 1102 1104 1106 1108 1110 1112 1112 -ELEVATORS , ** ** 9138 917 9175 **=** 9177 **=** **** *** 9179 = 9181 = 9183 = 1116 OCEANVIE CAFÉ & GRILL 1118 1120 1122 1124 1123 9185 = 1125 9189 = 9193 = XX XX MOVIE SCREEP 1127 ×× 900 a00 1131 1128 1132 133 ROOFTOP TERRACE ۲. The second 1139

Penthouse Suite Royal Suite Celebrity Suite CS s1 Sky Suite 1 s2 Sky Suite 2 A1 AquaClass® 1 AquaClass 2

Forward

Port

Starboard

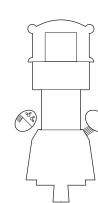
C1 Concierge Class 1 C2 Concierge Class 2 C3 Concierge Class 3 Family Veranda Stateroom Veranda Stateroom 2A 2A Veranda Stateroom 2B 2B Veranda Stateroom 2C 2C

4 5 6 7 8 Inside Stateroom 9 9 Inside Stateroom 10 10


Ocean View Stateroom 4 Ocean View Stateroom 5 Ocean View Stateroom 6 Ocean View Stateroom 7 Ocean View Stateroom 8

11 Inside Stateroom 11 12 Inside Stateroom 12


- Convertible Sofa Bed
- One Upper Berth
- Two Upper Berths
- Connecting Staterooms
- Inside Stateroom Door Location /
- & Wheelchair Accessible Stateroom
 - Featuring Roll-In Shower



CS S1 S2 A2 C1 C3



CELEBRITY SUMMIT[®] DECK PLANS



Forward

Port



018

164

)66

68

088

090

96

00 🔳

)2 🛛

06 🗖

34 🛔

36

7140∎

54 🔳

56 -

68

70

78

7182

ACUPUNCTURE 7138

MIDSHIP

ELEVATORS

AFT

ELEVATORS

FORWARD

7021

029

7035

039

041

047

087

ELEVATORS

EVATORS

153

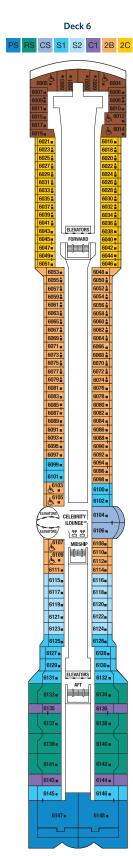
7179 =

7181 7183 7185

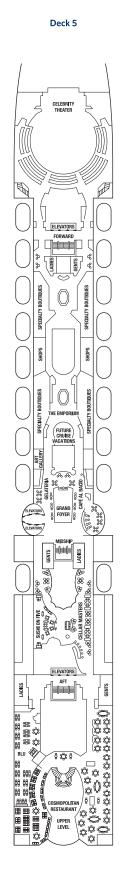
7187 =

7189 **•** 7191 **•** 7193 **•**

7195 **-**7197 **-**



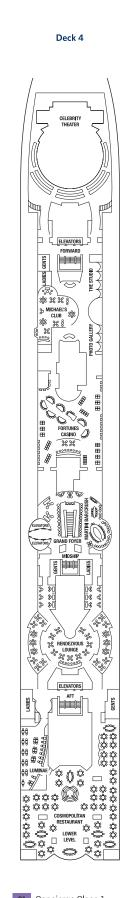
4





Staterooms 6016, 6018, 6020, 6021, 6023, 6025, 7014, 7016, 7017, 7018, 7019, 7021, 8006, 8007, 8047, 8048, 8049, and 8050 have partially obstructed views. Staterooms 6102, 6108, 7136, 7142, 8102, and 8108 have smaller verandas that are semi-private. Suites 6145 and 6146 feature standard glass doors to veranda. Staterooms 8121, 8125, and 8127 have roll-in showers, no bathtubs. Medical Facility is located midship on Deck 1 (not shown).

Deck plans are not drawn to scale. Deck numbers reflect upper guest levels.

For an interactive deck plan experience and the most up-to-date deck plans, visit celebritycruises.com.







 Ps
 Penthouse Suite

 Rs
 Royal Suite

 Cs
 Celebrity Suite

 S1
 Sky Suite 1

 S2
 Sky Suite 2

 A1
 AquaClass® 1

 A2
 AquaClass 2

Concierge Class 1
Concierge Class 2
Concierge Class 3
Formily Veranda Stateroom
Veranda Stateroom 2A
Veranda Stateroom 2B
Veranda Stateroom 2C

4 Ocean View Stateroom 4
5 Ocean View Stateroom 5
6 Ocean View Stateroom 6
7 Ocean View Stateroom 7
8 Ocean View Stateroom 8
9 Inside Stateroom 9
10 Inside Stateroom 10

Inside Stateroom 11Inside Stateroom 12

- Convertible Sofa BedOne Upper Berth
- Two Upper Berths
- Connecting Staterooms
- Inside Stateroom Door Location
- Wheelchair Accessible Stateroom Featuring Roll-In Shower